



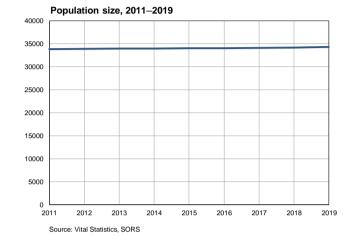
Natural changes of population 2011 — 2019

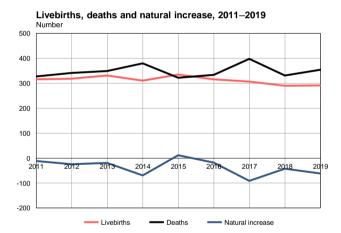
Profile July 2023

Petrovaradin¹

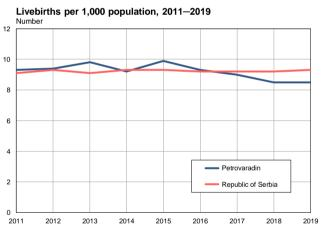
	2011	2019
Population size	33802	34281
Livebirths, Number	316	292
Deaths, Number	328	354
Natural increase, Number	-12	-62
Infants deaths, Number	0	3
Livebirths, per 1,000 population	9	9
Deaths, per 1,000 population	10	10
Natural increase, per 1,000 population	0	-2
Infants deaths, per 1,000 livebirths	0	10

Source: Vital Statistics, SORS

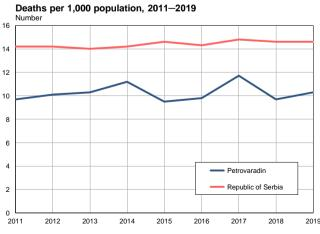




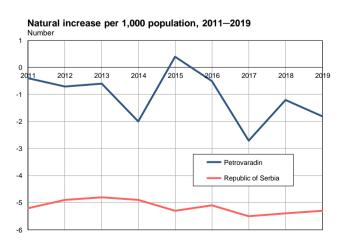
Source: Vital Statistics, SORS



Source: Vital Statistics, SORS



Source: Vital Statistics, SORS



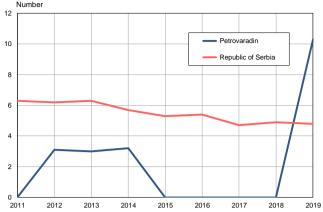
Source: Vital Statistics, SORS

1

¹ The municipality was established in 2011

Infants deaths, 2011–2019 Number 5 4 3 2 1 0 2011 2012 2013 2014 2015 2016 2017 2018 2019

Infants deaths per 1,000 livebirths, 2011–2019



Source: Vital Statistics, SORS

Source: Vital Statistics, SORS

Table. Natural changes of population, Petrovaradin										
Year	Number of population	Livebirths Deaths		Natural increase	Infants deaths	per 1000 population		Infant deaths		
			Deaths			Livebirths	Deaths	Natural increase	per 1000 livebirths	
2011	33802	316	328	-12	0	9.3	9.7	-0.4	0.0	
2012	33886	318	342	-24	1	9.4	10.1	-0.7	3.1	
2013	33916	331	350	-19	1	9.8	10.3	-0.6	3.0	
2014	33920	311	380	-69	1	9.2	11.2	-2.0	3.2	
2015	33988	335	323	12	0	9.9	9.5	0.4	0.0	
2016	34041	316	334	-18	0	9.3	9.8	-0.5	0.0	
2017	34055	307	398	-91	0	9.0	11.7	-2.7	0.0	
2018	34150	290	332	-42	0	8.5	9.7	-1.2	0.0	
2019	34281	292	354	-62	3	8.5	10.3	-1.8	10.3	

Source: Vital Statistics, SORS

Definitions

Population size

Number of population in the respective year. The data on the number of population in 2011, 1971, 1981 and 1991 are census data, while for the inter-census years the number of population was calculated as an average inter-census difference. From 2002 are given the population estimates that were calculated according to the census of population results and the annual statistics of natural mechanical population movements.

Livebirths

Absolute number of live births in the course of a year. Live born child means a child giving vital signs after birth (breathing, i.e. heartbeat), even for the shortest time, regardless the mother's pregnancy duration.

Deathe

Absolute number of deaths in the course of a year. Deceased is a person that whenever after having been born live, shows permanently stopped vital signs.

Natural increase

Natural population increase is the number of live births minus the number of deaths.

Infants deaths

Absolute number of infants deaths in the course of a year. Deceased infant is a child that after having been born live and before aged one year, shows permanently stopped vital signs.

Livebirths, per 1 000 population

Livebirths rate is the ratio of the number of live births and the population size in the respective year. The number of live births is divided by the population size and then multiplied by 1000.

Deaths, per 1 000 population

General mortality rate represents the ratio between the number of deaths and the population size in the respective year. The number of deaths is divided by population size and then multiplied by 1000.

Natural increase, per 1 000 population

Natural population increase rate is the difference between the number of live births and the number of deaths, in relation to the population size in the respective year.

Natural population increase rate = (number of live births - number of deaths) / population size * 1000

Infants deaths, per 1 000 livebirths

Infant mortality rate is the ratio of deceased children under 1 year of age and live births in the respective year. The mortality rate is expressed per 1000 live births.

Infant mortality rate = (number of deceased children under 1 year of age / number of live births) * 1000

Additional info:



Download all database data in Excel format:

Data



DevInfo profiles:

devinfo.stat.gov.rs/SerbiaProfileLauncher/?lang=en



DevInfo online database:

devinfo.stat.gov.rs/vitalna



For additional information or questions please contact:

devinfo@stat.gov.rs